

Specification Sheet

"Flume"

Undermount Vanity

Features

- Genuine Vitreous China
- Undermount Installation
- Single Compartment
- Rounded Rectangular Shaped Bowl with Single Square Corner



Dimensions
Outer: 21-1/2" x 16" x 7-1/2"
Inner: 19-1/2" x 14" x 5-1/2"

Model Number	Description	Colors / Finishes
YES1914	Undermount Sink	White

Included Components

Cut-out template



Optional Accessories

- Pop-Up Drain
- Mounting Clips

Codes / Standards Applicable

Specified model meets or exceeds UPC certifications



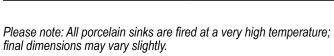
Product Specification Product Specification

This undermount vanity sink shall be 21-1/2" in length and 16" in width, with an overall depth of 7-1/2" and an inner bowl depth of 5-1/2". Sink shall be a single compartment with rounded rectangular bowl featuring a single square corner, composed of Vitrious China. Sink shall be Continental Model "Flume".

"Flume"

TECHNICAL INFORMATION

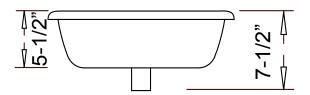
Fixture*		
Basin Area	19-1/2" x 14"	
Water Depth	5-1/2"	
Drain Hole	1-7/8" D	
*Approximate measurements for comparison only.		



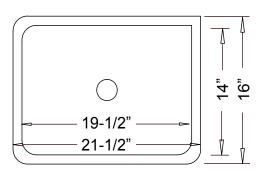


Product Image

Front View



Top View



Product Diagram