HOMEPLACE

Specification Sheet

"Lufkin"

Features

- Certified 304 Grade 15 Gauge Stainless Steel.
- Handmade Farmhouse Apron Design.
- Single Compartment.
- Available in either "Zero Edge", or R15mm rounded "Radial" inside corners.
- Unique sound-deadening system with sound pads and a special coating.
- Lustrous and enduring finish which compliments any decor.
- Limited lifetime warranty.

Farmhouse Apron Kitchen



Shown with "Zero-Edge" corners

--- Dimensions ---Outer 29-3/4" x 20-3/4" x 10" Inner 27" x 16" x 10"

Model	Description	Colors / Finishes
EFS3021 - "Lufkin"	Handmade Farmhouse Sink with "Zero Edge" Corners	N/A
HR-EFS3021B - "Lufkin Radial"	Handmade Farmhouse Sink with R15mm inside "Radial" Corners	N/A

Included Components

- Mounting Clips
- Cut-out template
- Sink Grid
- LI-XD Strainer w/ Basket

Colors / Finishes

N/A None Applicable

Codes / Standards Applicable

Specified model meets or exceeds the following:

UPC Certified



Product Specification

This handmade farmhouse apron sink shall be a single compartment with rectangular bowl, featuring either "Zero-Edge", or R15mm rounded "Radial" inside corners. Sink shall be 29-3/4" in length and 20-3/4" in width, with a bowl depth of 10". Sink shall be made of 15 gauge stainless steel. Sink shall include installation hardware, grid, and drain. Sink shall be Homeplace Models EFS3021, "Lufkin", and HR-EFS3021B, "Lufkin Radial".


"Lufkin"

TECHNICAL INFORMATION

Fixture*		
Basin Area	27" x 16"	
Water Depth	10"	
Drain Hole	3-5/8" D	
*Approximate measurements for comparison only.		



"Zero-Edge" Corner Detail

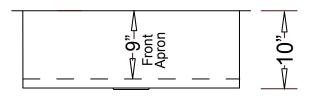


R15mm "Radial" Corner Detail

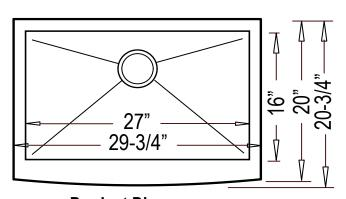


Product Image (Shown with "Zero-Edge" corners)

Front View



Top View



Product Diagram (Shown with "Zero-Edge" corners)